# Rayat Shikshan Sanstha's

Prof. Dr. N. D. Patil Mahavidyalaya, Malkapur (Perid)
Tal.-Shahuwadi, Dist.- Kolhapur(M.S.) India.

**Feedback Analysis Committee** 



Report of

**Feedback Analysis** 

(Student, Teacher, Parent, Alumnus, Employer)

Academic Year: 2019-20

**Submitted to Internal Quality Assurance Cell** 

Feedback analysis report of all Stakeholders, Academic Year 2019-20

# Feedback Analysis Report

#### **Introduction and Objectives:**

Rayat Shikshan Sanstha's, **Prof. Dr. N. D. Patil Mahavidyalaya, Malkapur** was established in the year 1992. The college aims at the overall development of the students to become entrepreneurs and professionals in the respective disciplines. Every year a survey was conducted to assess the satisfaction of all the stakeholders (Students, Parents, Alumni, Teachers, and Employers) regarding curriculum of the college. The college is permanently affiliated to Shivaji University, Kolhapur and follow curriculum prescribed by university. Receiving positive or negative feedback from these stakeholders is important as both these are crucial in helping monitor and evaluate the provision. Listening to what stakeholder say is a contributing factor to running a successful college or institution.

#### Methodology

In every academic year, we askall the stakeholders' to fill a feedback form which is made available on college website. Every year data was collected during the period 1<sup>st</sup> March to 10<sup>th</sup> March. But due to COVID pandemic, for this academic year, data was collected after lockdown period. The link of feedback form was also made available to all stakeholders' on their email address, whatsapp account and also college website. Filling of feedback is voluntary.

For the academic year 2019-20, there were 856 registered students at the college. Out of which, Two hundred and sixty (263) students responded to the survey, providing a response rate of 30%. The analyses presented in this report are based on the responses of the 263students' to the survey.

#### **Design of Feedback**

The responses from the parents are collected on the two point scale

- 1) Yes
- 2) No

The responses from the students, teachers, alumni and employers are collected on the five point Likert scale.

- 1) Strongly Agree
- 2) Agree
- 3) Neutral
- 4) Disagree
- 5) Strongly Disagree

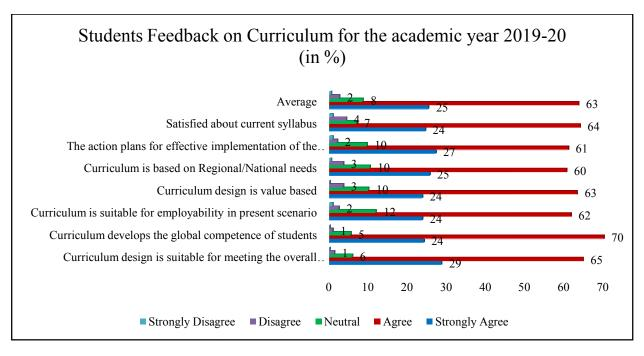
#### **Overall Evaluation**

Feedback was collected and analysed by Feedback Analysis Committee of the college. Opinion of all stakeholders are obtained about each parameter in percentage.

#### • Student Feedback

The respondent sample is broadly representative of the student population with respect to gender, programme level and course. We have received 263 students' online feedback on the syllabus of various programmes designed by Shivaji University, Kolhapur. There are 189 female and 74 male respondents in the survey sample. Most respondents are pursuing programmes at the bachelor's degree level (90%).

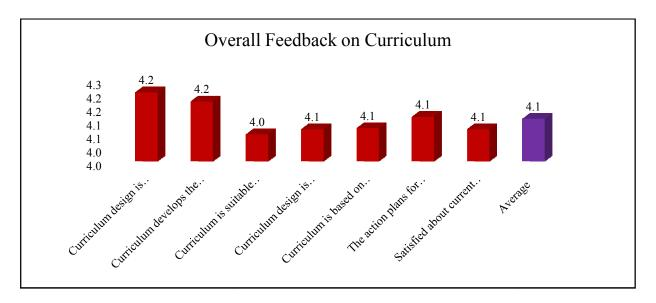
Following chart and table shows the summary of the responses given by students for each parameter.



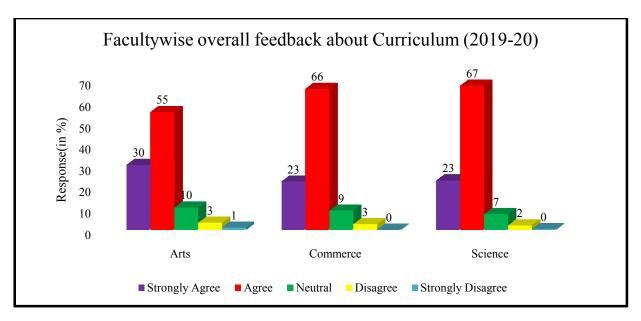
Particulars	Strongly Agree	Agree	Neutral	Disagree	Strongly Disagree
Curriculum design is suitable for meeting the overall development of students	29	64	6	1	0
Curriculum develops the global competence of students	24	70	5	1	0
Curriculum is suitable for employability in present scenario	24	61	12	2	1
Curriculum design is value based	24	63	10	3	0
Curriculum is based on Regional/National needs	25	62	10	3	0
The action plans for effective implementation of the curriculum are very satisfactory	27	60	10	2	1

Satisfied about current syllabus	24	64	7	4	1
Average	25	63	8	2	0

About 29% students are strongly agreeing and 64% are agreeing with the current syllabus which is suitable for overall development of students. More than 94% students are agreeing with the curriculum which develop global competence, whereas 1% are not agreeing with it. About 24% students are strongly agreeing and 61% are agreeing with the current syllabus which is suitable for employability. But there are 3% students who are not agreeing with it. About 24% students are strongly agreeing and 62% are agreeing with the current syllabus is value based and it also based on national / regional values. There are 24% students who are completely satisfied with current syllabus of the college, whereas 64% are satisfied and 7% neutral. But there are also about 5% students who are completely dissatisfied with the syllabus. They are expecting some changes in it.



Overall feedback for each evaluation point is more than the average value (4.1) (excluding third evaluation point).

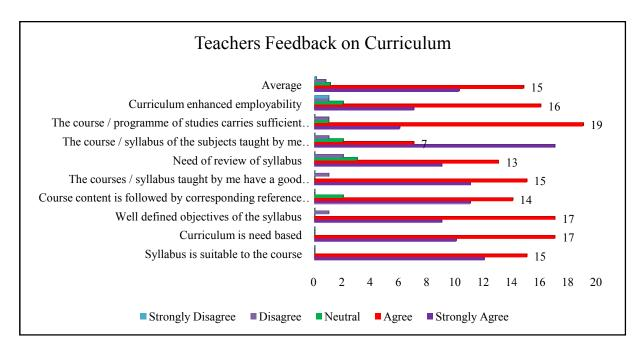


Feedback analysis report of all Stakeholders, Academic Year 2019-20

Most of the students (30% arts, 23% commerce, 23% science) are strongly agreeing with the current curriculum of the graduation. There is only 1% of arts faculty students who are opposing current syllabus. There are also some students (1%) from arts faculty who chose to remain neutral.

## • Teachers Feedback

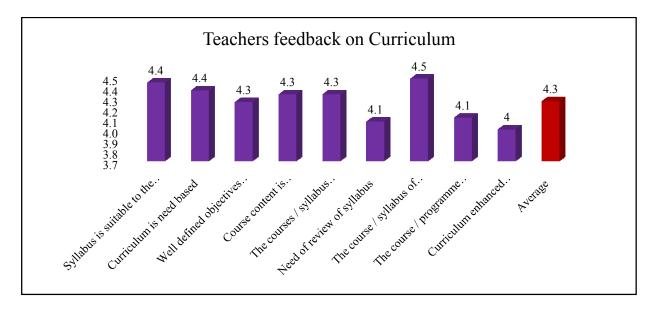
We have received 28 teachers' online feedback on the syllabus of various programmes designed by Shivaji University, Kolhapur. There are 26 malesand 2 female respondents in the survey sample. Following table shows the summary of the responses given by teacher for each parameter.



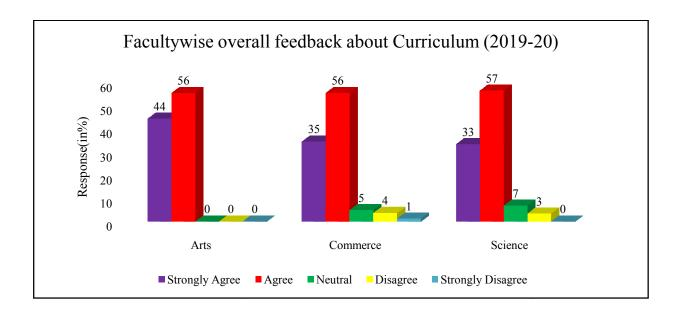
SrNo	Particulars	Strongly Agree	Agree	Neutral	Not Agree	Strongly Disagree
1	Syllabus is suitable to the course	44	56	0	0	0
2	Curriculum is need based	37	63	0	0	0
3	Well defined objectives of the syllabi	33	63	0	4	0
4	Course content is followed by corresponding reference materials	41	52	7	0	0
5	The courses / syllabi taught by me have a good balance between theory and application	41	56	0	4	0
6	Need of review of syllabus	33	48	11	7	0
7	The course / syllabi of the subjects taught by me increased my interest, knowledge and perspective in the subject area	63	26	7	4	0
8	The course / programme of	22	70	4	4	0

	studies carries sufficient					
	number of optional papers					
9	Curriculum enhanced employability	26	59	7	4	4
	Average	38	55	4	3	0

About 44% teachers are strongly agreeing and 56% are agreeing with the current syllabus which is suitable for the course. About 37% teachers are strongly agreeing and 63% are agreeing with the current syllabus is need based. There are 33% teachers who are strongly agreeing and 63% are agreeing with the objectives of the syllabus. More than 90% teachers are agreeing with the curriculum which follow corresponding reference material. Most of the teachers are agreeing with the syllabus which has appropriate balance between theory and applications and it also increase their interest in it. There are lot of people (81%) who are expecting changes in it. About 22% and 70% are strongly and agreeing with the course / programme of studies which carries sufficient number of optional papers. There are 7% teachers who are dissatisfied with current curriculum and expecting some changes in it.



Most of the time overall feedback for evaluation point is more than the average value (4.3)

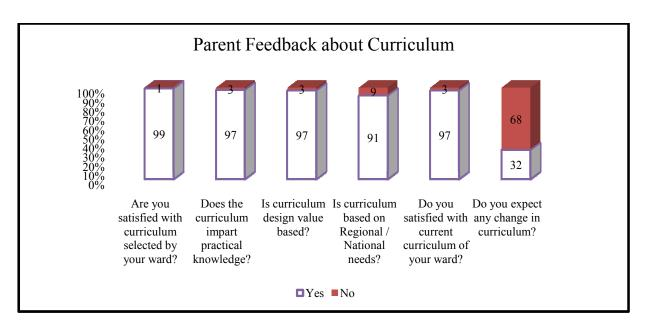


Most of the teachers are agreeing with the current curriculum of the graduation. There is only 1% of commerce faculty members who are opposing current syllabus. There are also some teachers (4%, 3%) from commerce and science faculty respectively are chose to remain neutral.

## • Parent Feedback:

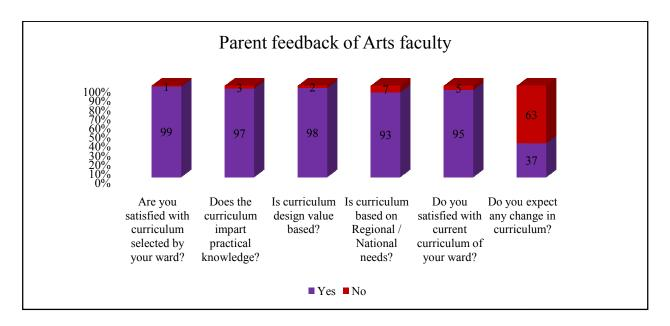
We have received 317 parents' online feedback on the syllabus of various programmes designed by Shivaji University, Kolhapur. There are 288 male and 29 female respondents in the survey sample. Following chart and table shows the summary of the responses (in %) given by parent for each parameter.

Sr. No	Particulars	Statistic	Yes	No
1	1 Satisfaction about selected curriculum		314	3
1	Satisfaction about selected cufficulariti	%	99	1
2	Practical knowledge based ourriculum	Count	309	8
2	Practical knowledge based curriculum	%	97	3
3	Value based curriculum	Count	307	10
3		%	97	3
4	Imparting Regional/national Needs	Count	290	27
4		%	91	9
5		Count	307	10
3	Satisfaction about curriculum	%	97	3
6	Expectations about curriculum	Count	101	216
	Expectations about carriedium	%	32	68
	Average	%	86	14



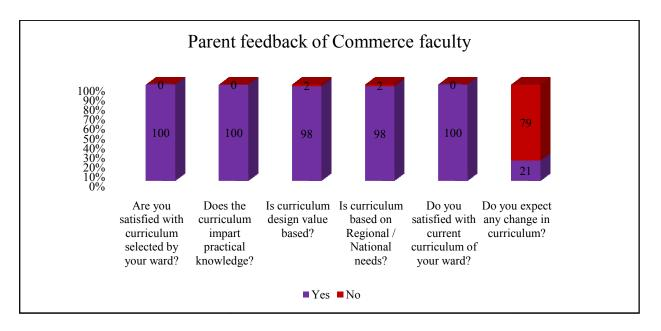
About 99% of the parents are satisfied with the curriculum selected by their children's. And only 1% has said that it is not good. There are about 97% parents who are agreeing that curriculum is practical knowledge based and they are satisfied with it. 97% of parents are agreeing with the point that the curriculum of college is value based and it impart regional and national needs (91%). There are about 68% parents who are expecting some changes in curriculum and about 32% has said that it is good. Overall it seems that majority of the parents have rated excellent for all the points considered here.

# • Faculty wise Feedback:

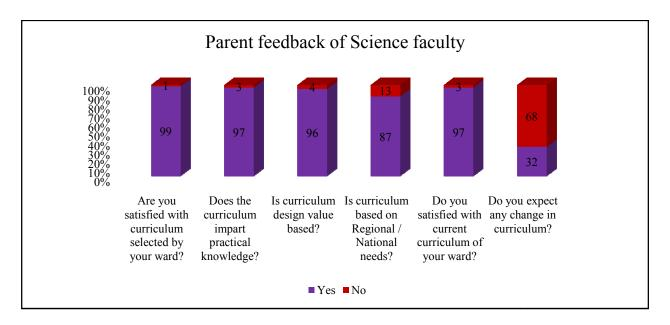


There are about 99% parents whose kids are from arts faculty are satisfied with the curriculum selected by their children's. There are about 97% parents whose kids are from arts faculty who are agreeing that curriculum is practical knowledge based and they are satisfied with it and only 3% are not agreeing with it. About 98% parents are agreeing with the point that the curriculum

of college is value based and it impart regional and national needs (93%). There are about 37% parents who are expecting some changes in curriculum and about 63% has said that it is good. Overall it seems that majority of the parents whose kids are from arts faculty having rated excellent for all the points considered here.



All the parents whose kids are from commerce faculty are satisfied with the curriculum selected by their children's and they are agreeing that curriculum is practical knowledge based About 98% of the parents are agreeing with the point that the curriculum of college is value based and it impart regional and national needs. There are also some parents (21%) who are expecting some changes in curriculum and about 79% has said that it is good. Overall it seems that majority of the parents whose kids are from commerce faculty having rated excellent for all the points considered here.



Almost all the parents (99%) whose kids are from science faculty are satisfied with the curriculum selected by their children's. There are about 97% parents who are agreeing that curriculum is practical knowledge based and impart regional/ national need (87%) and they are satisfied with it whereas 13% are not agreeing with it. There are about 96% parents are agreeing with the point that the curriculum of college is value based. There are also some parents (32%) who are expecting some changes in curriculum but most of them (68%) have said that it is good. Overall it seems that majority of the parents whose kids are from science faculty having rated excellent for all the points considered here.

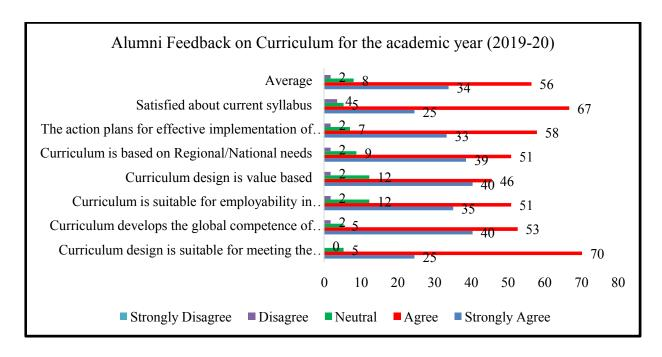
The overall feedback from the parent shows that they are satisfied with current curriculum of the college.

#### • Alumni Feedback

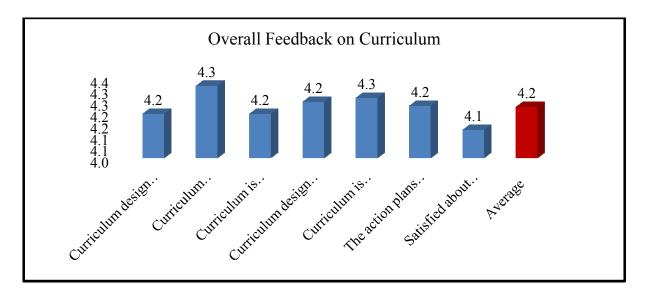
We have received 57 alumnus online feedback on the syllabus of various programmes designed by Shivaji University, Kolhapur. There are 35 female and 22 male respondents in the survey sample. There are 27 alumnus from arts, 7 from commerce and 23 from Science faculty.

Following chart and table shows the summary (in %) of the responses given by alumnus for each parameter.

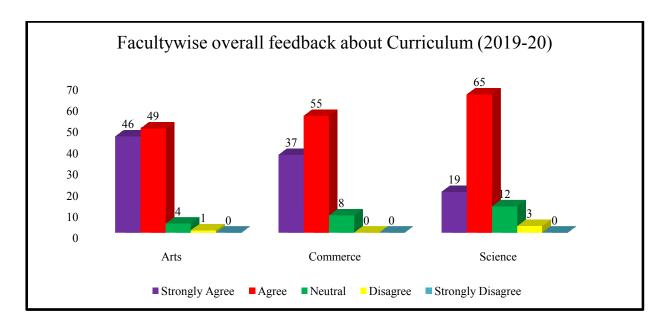
Sr. No	Particulars	Strongly Agree	Agree	Neutral	Not Agree	Strongly Disagree
1	Curriculum design is suitable for meeting the overall development of students	25	70	5	0	0
2	Curriculum develops the global competence of students	40	53	5	2	0
3	Curriculum is suitable for employability in present scenario	35	51	12	2	0
4	Curriculum design is value based	40	46	12	2	0
5	Curriculum is based on Regional/National needs	39	51	9	2	0
6	The action plans for effective implementation of the curriculum are very satisfactory	33	58	7	2	0
7	Satisfied about current syllabus	25	67	5	4	0
8	Average	34	56	8	2	0



About 25% alumni are strongly agreeing and 70% are agreeing with the current syllabus which is suitable for overall development of students. About 40% alumni are strongly agreeing and 53% are agreeing with the curriculum which develop global competence. About 35% alumni are strongly agreeing and 51% are agreeing with the current syllabus which is suitable for employability, whereas 2% are not agreeing with it. About 40% alumni are strongly agreeing and 46% are agreeing with the current syllabus is value based. About 39% alumni are strongly agreeing and 51 % are agreeing with the syllabus which is based on national / regional values. There are 25% alumni who are completely satisfied with current syllabus of the college, whereas 67% are satisfied and 5% choose to remain neutral.



Overall feedback for each evaluation point is more or less above the average value (4.2)

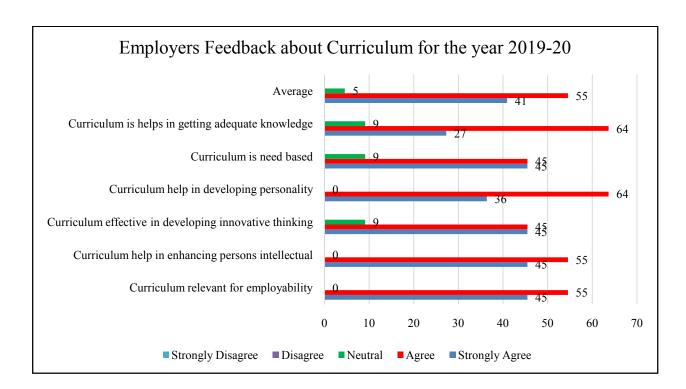


Most of the students who did their graduation from arts and commerce faculty (46%, 37%) are completely agreeing with the current syllabus adopted by institution. Whereas some of the alumnus 3% from science and 1% from arts faculty are not agreeing with it. There are no alumni who are opposing current curriculum very strongly.

#### • Employers Feedback

We have received 15 employers' online feedback on the syllabus of various programmes designed by Shivaji University, Kolhapur. Following chart and table shows the summary (in %) of the responses given by employer for each parameter.

Sr. No	Particulars	Strongly Agree	Agree	Neutral	Not Agree	Strongly Disagree
1	Curriculum relevant for employability	45	55	0	0	0
2	Curriculum help in enhancing persons intellectual	45	55	0	0	0
3	Curriculum effective in developing innovative thinking	45	45	9	0	0
4	Curriculum help in developing personality	36	64	0	0	0
5	Curriculum is need based	45	45	9	0	0
6	Curriculum is helps in getting adequate knowledge	27	64	9	0	0
	Average	41	55	5	0	0



There are about 45% employers are strongly agreeing and 55% are agreeing with the current syllabus which is relevant for employability. About 45% employers are strongly agreeing and 55% are agreeing with the current syllabus which helps in enhancing persons intellectual. There are 45% employers who are strongly agreeing and 45% are agreeing with the syllabus in developing innovative thinking. More than 95% employers are agreeing with the curriculum which helps in developing personality. Most of the employers are agreeing with the syllabus which is need based. Most of the employers are satisfied with the current syllabus.